
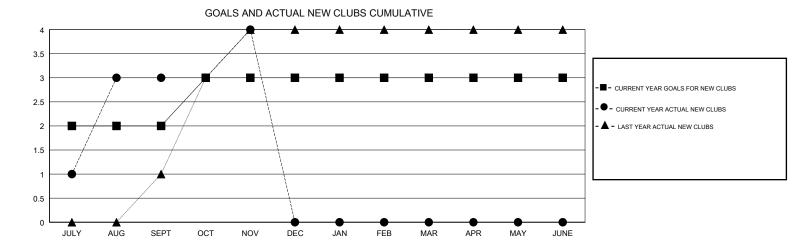


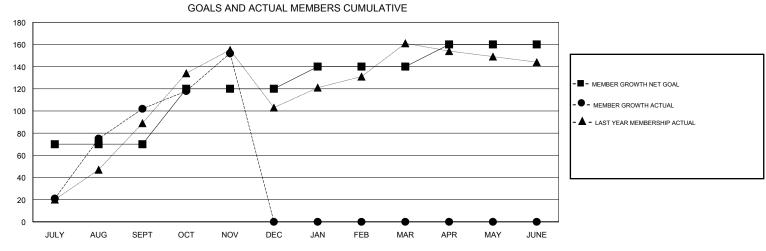
## MONTHLY MEMBERSHIP PROGRESS REPORT

District 310 D

Results as of: 11/30/2017







DROPPED CLUBS: 0		SS OF 74 ADDED 1 OR MORE EMBERS	GENDER DISTRIBUTION           MALE         1,115 (63.21%)           FEMALE         649 (36.79%)		
DROPPED MEMBERS			Women Percentage Fisca	ıl Year Goal: 50%	
DECEASED 4	CLICK H	CLICK HERE FOR CUMULATIVE  MEMBERSHIP DATA	TOTAL FAMILY UNIT MEMBERS		48
CLUB CANCELLED 0			FAMILY MEMBERS PAYING HALF		29
OTHER 41					23
TOTAL 45					